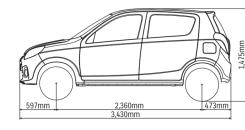
Major Specific	ations			
Engine Drive system			Petrol	
			0.8L 2WD	
Steering			LHD	
Number of doors			5 EHD	
DIMENSIONS			3	
Overall length			2 / 20	
Overall width		mm	3,430 1,490	
		mm	1,490	
Overall height Wheelbase		mm	2,360	
Tread	Front	mm	1.295	
rread	Front	mm		
Minimum tomaine andios	Rear	mm	1,290	
Minimum turning radius		m	4.6	
Minimum ground clearance		mm	160	
CAPACITIES				
Seating capacity		persons	5	
Luggage capacity*	Max. volume	litres	180	
Fuel tank capacity		litres	35	
ENGINE				
Туре			F8D	
Number of cylinders			3	
Number of valves			12	
Piston displacement		cm ³	796	
Bore x stroke		mm	68.5 x 72.0	
Compression ratio			11.0	
Maximum output		kW/rpm	35.3/6,000	
Maximum torque		N·m/rpm	69/3,500	
Fuel distribution			Multipoint injection	
TRANSMISSION				
Туре			5MT	
Gear ratio	1st		3.545	
	2nd		1.904	
	3rd		1.280	
	4th		0.914	
	5th		0.756	
	Reverse		3.583	
Final gear ratio			4.470	
CHASSIS				
Steering			Rack and Pinion	
Brakes	Front		Solid disc	
	Rear		Drum	
Suspension	Front		Gas Filled Mc Pherson Strut, Torsion Roll	
			Control Device	
	Rear		Coil Spring, Gas Filled Shock Absorbers With	
			Three Link Rigid Axle and Isolated Trailing Arm	
Tyres			145/70R13	
WEIGHTS				
Kerb weight (min./with full o	option)	kg	725/755	
Gross vehicle weight		kg	1.185	
dioss venicle weight		I Ng	1,100	

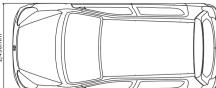
This specification is tentative and subject to change without prior notice.

*Manufacturer data Specifications may vary for individual markets.









Exterior Colours















Standard and optional equipment available may vary for individual markets and grades. Please enquire at your dealers, as specifications and illustrations may refer to models not available in your region. SUZUKI MOTOR CORPORATION reserves the right to change, without notice, prices, colours, materials, equipment, specifications and models, and also discontinue models. All photographs in this catalogue were taken with relevant permission. Images of the vehicles without number plates on public roads are composite photos.

Major Equipment Drive system Seating capacity Tyres and wheels Spare tyre and whee Outside door handles Tailgate opener Coloured bumpers Key cylinder Driver's side + back door Driver's side + passenger's side + back of Headlamps Green-tinted windows Halogen multireflector Front: 2-speed(low,high) + washer + intermitten Rear window demister Outside door mirrors 3-spoke steering wheel Information display integrated into meter cluster Side louvre bezels Switch (driver's side) Central door locking With hazard lamp answerback function ront speakers AM/FM radio MP3 compatible CD player Cabin lights Sun visors Assist grips Cup holder Bottle holder Centre console ornament Centre lower box Remote fuel lid opener Fabric door trim insert Inside door handles Head restraints (separate type) 50:50-split single-folding Head restraints x 2 (separate type) Front seats Rear seats Seat upholstery material

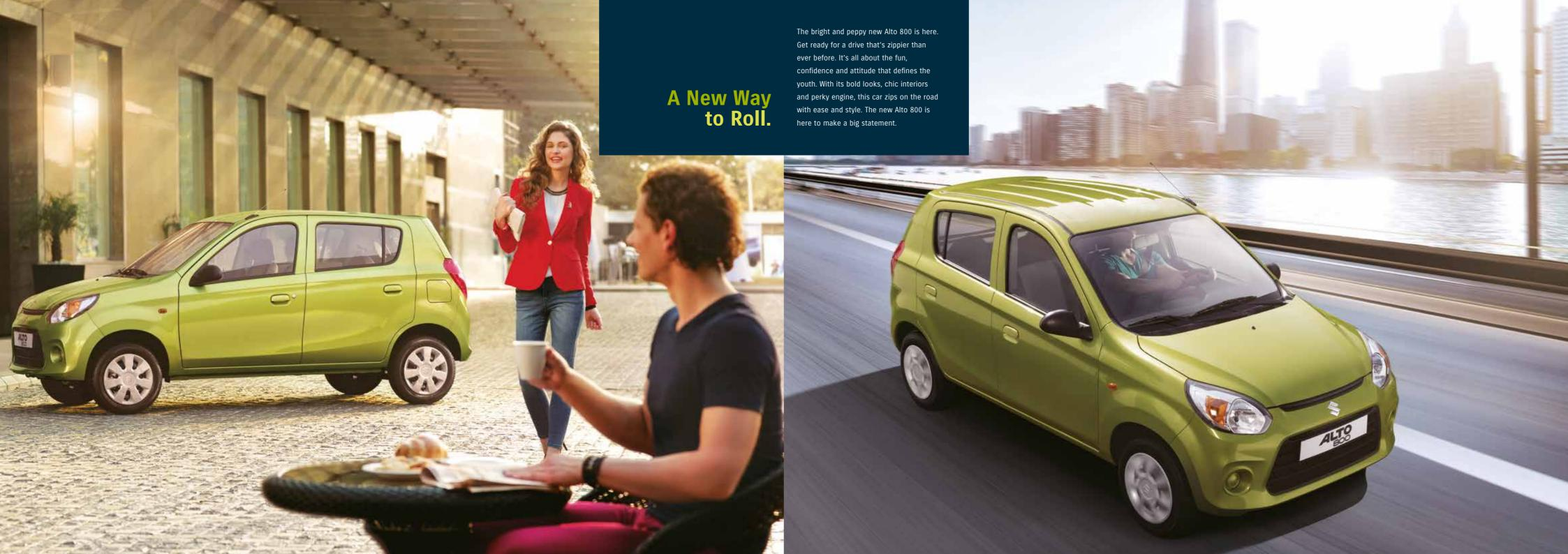



Driver's side Passenger's side

SHALIMAR TRADING

ALTO 800 BROCHURE 99999-B1002-M01









The jewel finish rear combination lamps add to the fresh feel of the Alto 800.



Headlamps

The halogen headlamps give the car a sharp and contemporary appeal.



Full Wheel Cap

The sporty full wheel caps lend a captivating persona to the whole design giving it an athletic and sturdy look.



Meter Cluster

The meter cluster highlights the refined design and sportiness of the instrument panel. Easy to read, great to look at.
*Image shown is of GLX with ABS & Airbags.



Piano Finish Audio

The music system comes with an edgy design that not only looks elegant, but makes it intuitive to use. *Optional on GLX with ABS & Airbags



Map Light

Storage Spaces

Storage solutions across the car help you keep small items such as beverages or documents within arm's reach.



The trapezoid grille design gives the Alto 800 a stylish and classy look.



Air Conditioner

Simple layout makes the air conditioner easy to see and use. *Optional equipment



Power Windows

ne switches on the centre console provide easy accessibility to the driver and passenger *Standard on GLX



Keyless Entry

Get easy access to the car with the keyless entry system. *Standard on GLX




The flowing design and style extend to the

interior of the car. Comfortable seats, sleek and elegant contours, and an ergonomic

design makes Alto a joy to drive for all.

Fun and **Safe Drive.**

In the new Alto 800, fun is a must but safety comes first. Its powerful engine matched with the updated safety features enhances confident driving. So you have a rocking ride. Always.



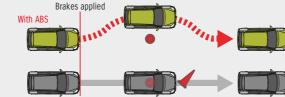
Engine

The nimble Alto 800 carries a quick yet fuel efficient 0.8 litre engine. Several innovations help to provide low fuel consumption while still delivering ample torque at low revolutions.

Transmission

Paired with the Diagonal Shift Assist (DSA) and Detect Pin Technology (DTP) the Alto 800 gives effortless shifting and easy manoeuvrability for an enjoyable drive like never before.

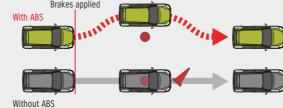
ABS



Attention Follows You.

Show your zing with the new Alto 800. Choose from a dazzling selection of colours and stand out from the crowd.







Safety

ALTO

The use of high-tensile steel makes the Alto 800 light yet rigid and adds to its performance and efficiency. It is also available with airbags to help mitigate the impact in the event of a frontal collision as well as ABS (Anti-Lock Braking System) with EBD (Electronic Brake force Distribution) function for added stability and control in an emergency driving situation.

