

## SHALIMAR TRADING

Serving Since 2003



Suzuki's "Way of Life!" is the heart of our brand - every Suzuki vehicle, motorcycle and outboard motor is built to create excitement so customers can enjoy everyday life.



SUZUKI MOTOR CORPORATION 300 Takatsuka-cho, Minami-ku, Hamamatsu-shi, Shizuoka 432-8611 JAPAN www.globalsuzuki.com

Standard and optional equipment available may vary for individual markets. Please enquire at your dealers, as specifications and illustrations may refer to models not available in your region. SU2UKI MOTOR CORPORATION reserves the right to change, without notice, prices, colours, materials, equipment, specifications and models, and also to discontinue models.

All photographs in this brochure were taken with relevant permission. Images of the vehicles without number plates on public roads are composite photos.

JIMNY(2018) BROCHURE (G) 99999-B1D01-001



# Nobody But Jimny

My photographic journey began with a survey of the landscape. For the next few weeks, this vast wilderness was home for me, my camera and the Jimny.



The hills were steep and rocky, but the limny handled them well. When the skies grew dark, I decided to rest and think about the long journey ahead.

TETET

9.0



Rain hit with a vengeance, but the slippery terrain didn't slow me down. The Jimny took everything in stride and I continued on my journey.

]ітиу

AND AND AND





#### EXTERIOR

## Ready to conquer the wild

Built to tackle the harshest weather and terrain, the Jimny goes where other vehicles fear to tread. Take on nature's challenges. Unleash your spirit of adventure and get ready to explore.



#### Practical drip rail

Let the Jimny take you on your all-weather adventures. The drip rail can keep your head dry and your spirits bright when entering and exiting by helping to prevent water from dripping off the roof.

#### Bonnet corners

Stay on top of your surroundings, thanks to a flat and square bonnet that is carefully crafted to keep front corners in view for better situational awareness when navigating uneven terrain.



#### Optimised bumpers

All's clear for adventure, including angled bumper edges that increase clearance at the wheels for assured climbing over obstacles. Their moulded black material safeguards the body from stone chips and scratches.

#### LED headlamps with washers (GLX)

Take pride in the Jimny's heritage, symbolised by iconic round headlamps. Washers are standard for LED headlamps, allowing confident driving in mud, dirt or snow.



8



#### Illuminated meter cluster

In sunlight and moonlight, on and off the road, the meters are always illuminated for clear viewing. Their functional design complements the straightforward beauty of the interior.

#### Steering system

Keep in touch with the terrain, thanks to a robust ball-screw steering system that provides sufficient feedback yet minimises kickback. The steering wheel is leather wrapped\* for a touch of luxury and can be vertically adjusted up to 35mm. \*GLX grade

#### Infrared touchscreen

Down-to-earth design

Relish the sheer pleasure of simple, straightforward and sensible design. Colours are minimal. Every detail is thoughtfully and attractively crafted to support serious off-roading.

Even while wearing gloves, enjoy easy fingertip command of the audio system via the 7-inch infrared touchscreen\*. The Smartphone Linkage Display Audio works with Apple CarPlay, Android Auto™ and MirrorLink<sup>™</sup> which allows the use of various smartphone applications.

\*Optional for GLX



Apple Carling is available in the counters load at the following link:http:/www.apple.com/orfeature\_availability/lingo/eccarplay-apple.carplay\_apple.carplay





### PROFESSIONAL TOOLS

## Pack your gear for adventure

Whether navigating the urban jungle or exploring off the beaten track, the Jimny offers ample space and practical storage features to accommodate every need.





#### Practical rear storage

Be packed and ready for every possibility. The thoughtfully designed rear storage area can be expanded by folding the rear seats, and the floor and seatbacks are resin coated\* for easier removal of dirt. Flat all the way across, the expanded rear storage area allows crosswise storage of wide items. Screw holes provide support for optional accessories like luggage bars and utility hooks that enhance versatility and practicality. A rear power socket\*\* also lets you power appliances and tools behind the vehicle. \*\*GL and GLY goder luggage box only available for GLY gode) \*\*CLY pade

Handy front seat storage

Everything is within your easy reach. Convenient pockets and trays keep your smartphone, beverages and other personal items close at hand. Nearby USB\* and accessory sockets connect and power your mobile devices. A large, easy to grip handle provides solid support for the front passenger when entering or exiting the vehicle. "optional for CL and CLX Note: Personal Items in the plotos are shown for litustathe purposes only. Items should be popely secured when drive.



## Depend on robust authenticity

Four uncompromising features define the Jimny as a serious off-road machine – a robust ladder frame, three ample body angles, 3-link rigid axle suspensions with coil springs and 4WD with a low-range transfer gear.





#### Rigid ladder frame

From the very first generation, the Jimny has always featured a ladder frame that offers a solid foundation for serious off-road performance.

#### 3-link rigid axle suspension with coil spring

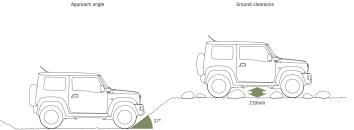
Settle for nothing less than full-width rigid axles in both the front and rear, which help the Jimny ensure superior grip on diverse surfaces. When an obstacle pushes one wheel up, the axle presses the other wheel down to increase tyre contact in rough road conditions.



Ample body angles and clearance Push outdoor exploration to the limit with an ample departure angle, ramp breakover angle, approach angle and ground clearance that let you handle steep slopes, sharp descents and obstacles without scraping the bumpers or underbody of the limny.

Ramp breakover angle

Departure angle





#### 4WD with low range transfer gear

At your command, the Jimmy adapts to every situation. Shift the transfer lever to the 4L mode when the going gets tough for maximum torque and traction. On flat off-road trails and snow-covered roads, enter 4H to enjoy 4MD traction at higher speeds. Once you return to paved roads, shift to the 2H (2MD) mode for a smoother, quieter and more fuel efficient ride. Let ALLGRIP PRO satisfy your adventurous mind with its on and off-road mastery.





### PERFORMANCE

## Power your off-road ambitions

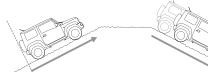
Nothing stands in your way when driving the Jimny. It takes you wherever you want to go with unrivalled agility, precision control and powerful torque when you need it most.

#### New 1.5L engine

Feel empowered in the Jimny. Its robust 1.5L engine generates strong torque throughout a wide rpm range for powerful off-road performance. Small and lightweight, it also delivers high fuel efficiency.



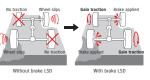




Hill Descent Control

#### Hill Hold Control

 
 Move upward and onward when starting on steep slopes. Even on bumpy slopes that
 On tricky descents, with a push of a button, the system is designed to automatically apply the brakes and maintain a fixed helps prevent rearward rolling as opuc can focus on controlling acceleration.



#### Brake LSD Traction Control

Cover slippery ground with confidence. If two wheels diagonal from each other lose grip while you're travelling over slippery surfaces, this feature is designed to automatically brake the slipping wheels and redistribute torque to the other two wheels, allowing the Jimny to make its escape.



## **ETY** Safeguard yourself and others

Safety is a priority whether trekking through the wilderness or commuting in the city. Thanks to Suzuki's safety technology, you can always drive with peace of mind.

#### Injury mitigation body for pedestrian safety

In the unfortunate event of a collision with a pedestrian, head and leg injuries are mitigated by a bonnet and surrounding parts that are designed to absorb impact.

 1. Impact-absorbing wipers
 4. Impact-absorbing fenders

 2. Impact-absorbing cowl top
 5. Impact-absorbing bonnet

 3. Impact-absorbing bonnet hinges
 6. Impact-absorbing front bumper



SRS airbag system for collision safety The Jimmy is equipped with front SRS airbags for the driver and front passenger.\* "When travelling 40km/h or faster with the headlamp switch in auto position.



#### Total Effective Control Technology (TECT) Based on Suzuki's TECT concept, the Jimny's body is


specially structured to efficiently absorb and disperse the energy of impact in the event of a collision.

#### Electronic Stability Programme (ESP®)

When wheel slippage is detected, Electronic Stability Programme (ESP®)\* automatically adjusts the engine torque and brakes to suppress wheel slippage and help the driver stay in directional control.

\*ESP® is a registered trademark of Daimler AG. Please refer to the equipment list for availability.

Front wheel slippage Rear wheel slippage



nit ESP\*

18



## Make a statement

Make the Jimny your own with genuine Suzuki accessories. Whether you seek style, enhanced protection or further functionality, there is something sure to satisfy.

#### Extra protection for professionals

Provide an extra level of protection beneath the body in rough terrain, or further expand convenience in the rear storage area.





Front bumper under garnish

Side under garnish



Differential guard



Large cargo tray (covering extended cargo area)





From atop a misty mountain, thundering falls came into view. It was a deeply moving moment and the highlight of my long, challenging off-road adventure with the Jimny.

## Nobody But Jimny